Critical Thinking in Self-Directed Study with EmoEles

A PEDAGOGICAL PERSPECTIVE

BY F. A. MENSAH-OKYERE, CLEDOR EDUCATION

Once Upon a Time in ScooVille

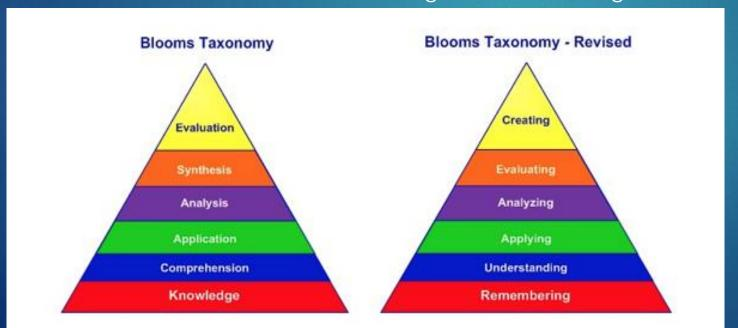
To make this part easier, succeeding sessions will relate to scenes in this coded story



Refer to storylines

The PAR-Drill & the PAR

- 1. SET QUESTIONS 2. RECORD ANSWERS 3. REVIEW OR REVISE
- Setting Questions
 - ▶ The Bloom Influence for Higher Order Thinking

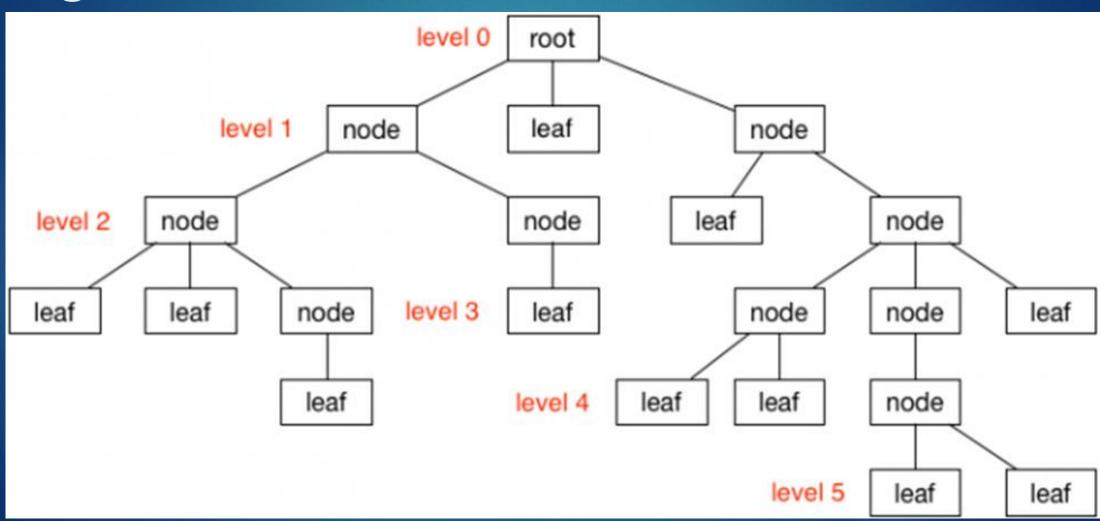




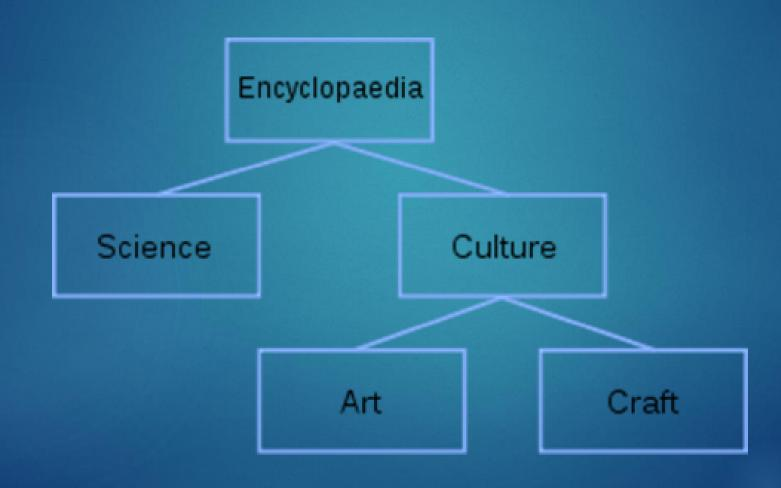
The PAR-Drill & the PAR Contd.

- Creating and Recording Answers
 - **▶** Written Notes
 - ► Tree Structures
 - Spider Diagrams
 - Mind Maps
 - Concept Maps

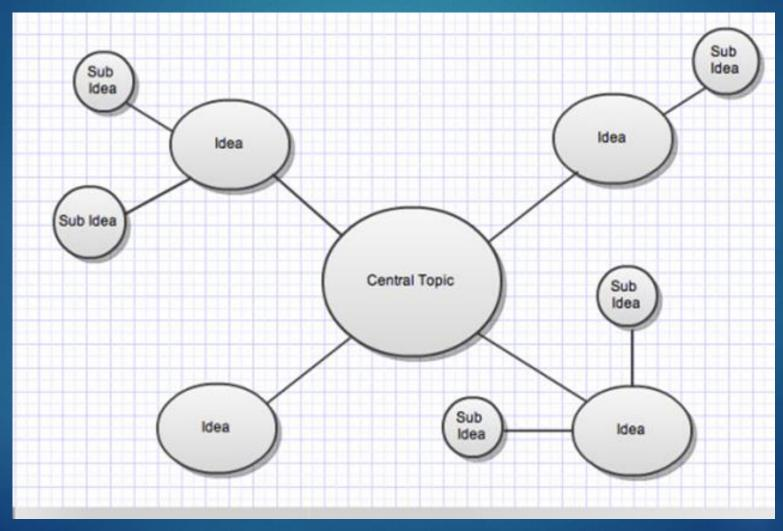
A TREE STRUCTURE Fig. 1



A Tree Structure Example Fig. 2

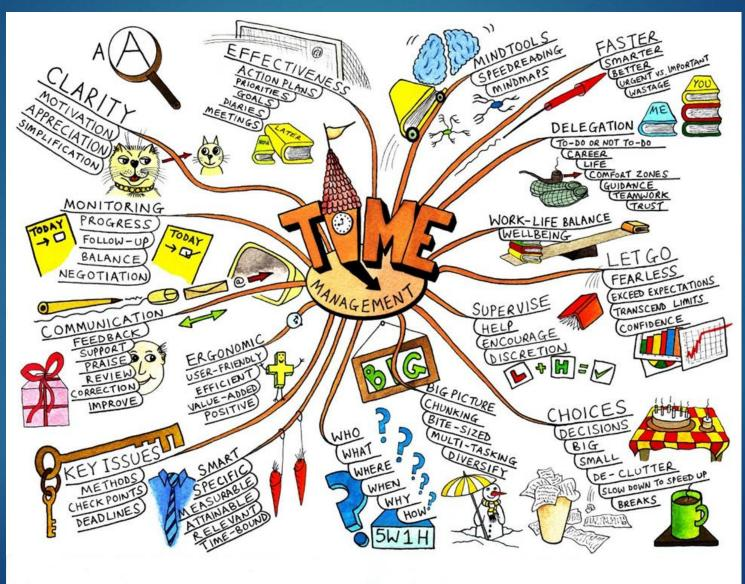


A SPIDER DIAGRAM FIG. 3

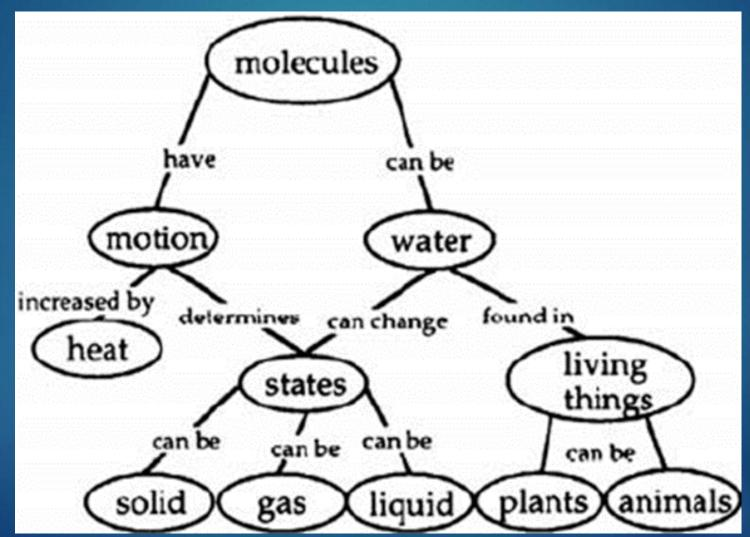


A Mind Map on Time Management

Fig. 4



CONCEPT MAP Fig. 5



THE PAR-DRILL & THE PAR

- Reviewing or Revising Contents
 - Using Mnemonics
 - Use it or lose it
 - EmoEles System of Spaced Repetition
- Supervision of Self-directed Study with EmoEles
- Pedagogic Applications

RELAX, let's enjoy a recorded demo!

- ▶ Let's see a video demo of EmoEles
- Lets take your feedback. We are also learning
- Your Assessments are in your LMS. You will be awarded a certificate automatically and assigned points with a 70% PASS

- In case you miss your first attempt, you will have a second. If you should miss that too,
 - You may have to register again. Don't give up.